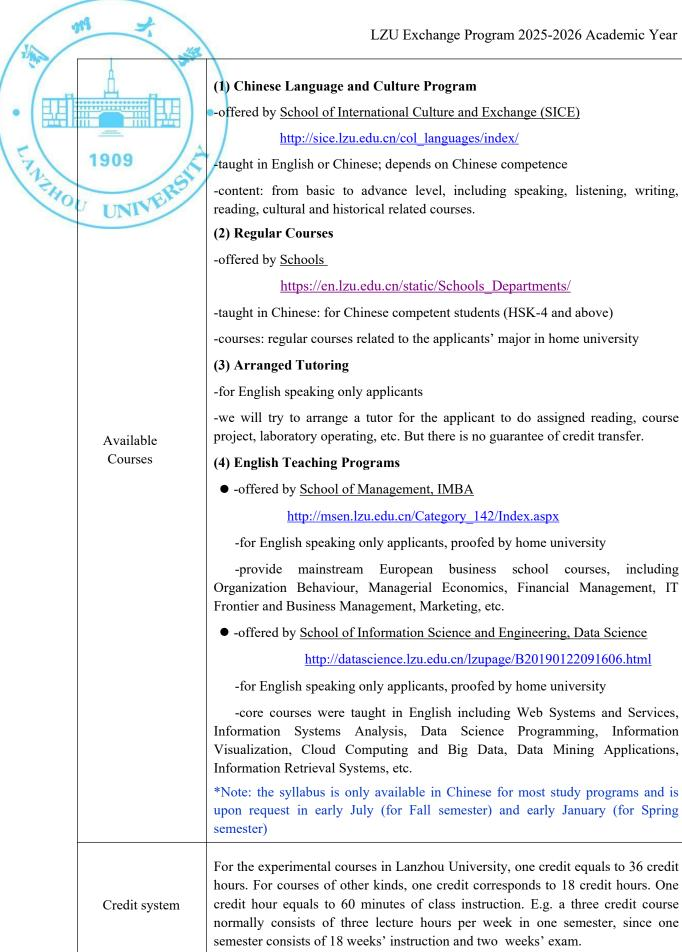
A \		
	LANZHOU UNIVERSITY, P. R. China	
1909 General Websites	Main Page-English: <a href="https://en.lzu.edu.cn/">https://en.lzu.edu.cn/</a> Main Page-Chinese: <a href="http://www.lzu.edu.cn/">http://www.lzu.edu.cn/</a> Exchange Program: <a href="http://faoffice.lzu.edu.cn/col_exchange/index/">http://faoffice.lzu.edu.cn/col_exchange/index/</a>	
General emails	<ul> <li>Inbound: <a href="mailto:incoming@lzu.edu.cn">incoming@lzu.edu.cn</a></li> <li>Outbound: <a href="mailto:outgoing@lzu.edu.cn">outgoing@lzu.edu.cn</a></li> </ul>	
Contact person	Lili CHANG (Ms.)  Program Coordinator (Outbound & Inbound)  Office of International Exchange and Cooperation  222 South Tianshui Road, Lanzhou, 730000, Gansu Province, P. R. China  Tel: +86-931-8915626  Fax: +86-9318615330	

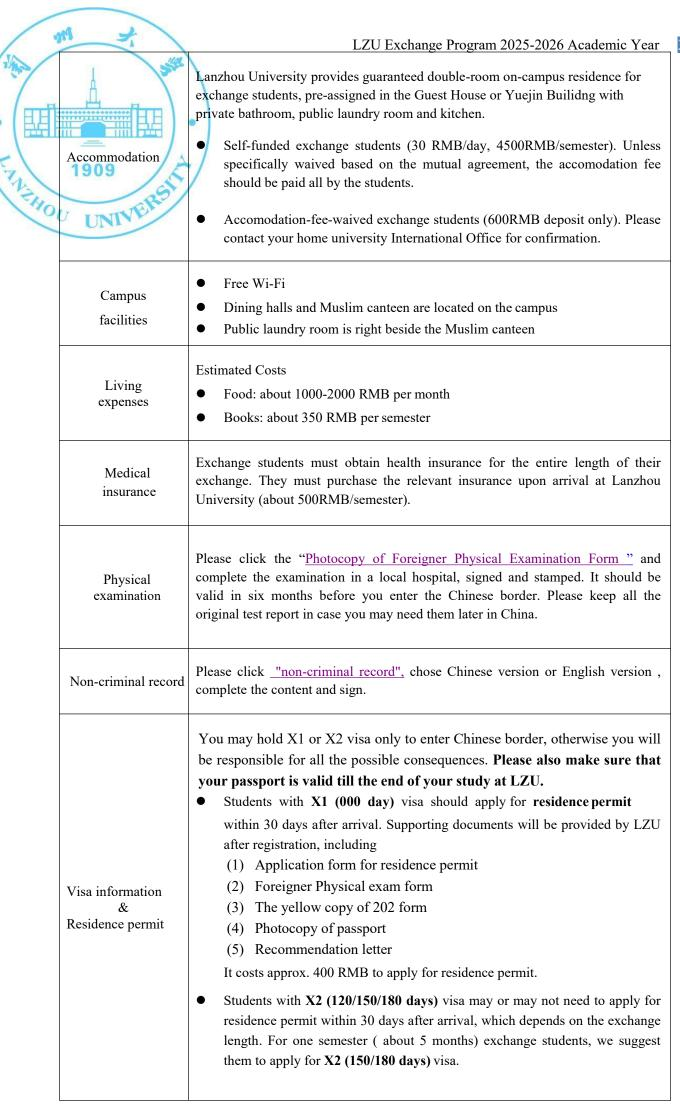
	2025 Fall Semester (Starting from early September)	2026 Spring Semester (Starting from Mid-February)	
Nomination deadlines	May 31st	October 31st	
Application sessions	April 10th-June 10th	September 10-November 10	
Registration	Early September	Mid-February	
Level of exchange	Undergraduate & Graduate		
Place number	The number of exchange places is agreed in the student exchange agreement on a reciprocal basis, but it is open to discussion.		
Tuition	Waived for exchange students from partner universities.		




Course load & Credits

1 credit of Lanzhou University indicates 25-30 hour workload, including 18 credit

hours and 7-12 hours of individual study. 15-18 credits per semester.





# Airport ≒Chengguan campus

Lanzhou University is located in downtown city and Lanzhou Zhongchuan Airport ("兰州中川机场") is 56 kilometers away. You may come to the main campus from the airport in the following ways:

## By CRH Train

Inside the Terminal Building of Lanzhou Zhongchuan Airport, you could easily access to the airport railway station at ("中川机场站") and get off at the stop of Lanzhou Train Station ("兰州站"). The whole journey may cost you about 50 min and the ticket fee of the 2<sup>nd</sup> class seat is 20 RMB. CRH routes runs from 5:53 a.m. to 23:59 p.m.,30-40 minuets/line. Please confirm the train schedule carefully before departure. You may purchase a CRH ticket with your passport at the ticket window.

### By Shuttle Bus

In the Arrival Hall, you will easily find the sign to guide you to the shuttle bus stop. You may spend about one hour on the bus until get off at the Dong-Fang Hotel ("东方大酒店") and the main gate of LZU is right across the street. The bus fee is 30 RMB. The bus routes runs 24 hour a day.

### By Taxi

In the Arrival Hall, you will easily find the sign to take a taxi, which costs about 100 RMB, 50 minutes one-way.

## • Railway Station Chengguan campus

If you get off at Lanzhou Railway Station ("兰州站"), you may choose the following way to reach the main campus.

#### By Bus

Take No.1 Bus which costs 2 RMB and get off at the stop of Lanzhou University ("兰州大学").

#### By Taxi

You could also take a taxi, which costs no more than 10RMB.

### Take a Walk

The train station is about 20 minutes' walk to the LZU main campus. You could walk directly north along South Tianshui Road ("天水南路"). The main gate of LZU is on your right side.

Local transportation



Please click <u>Online Application</u>. The following materials are mandatory to upload in the system.

- 1) Photocopy of Passport
- 2) Photocopy of Foreigner Physical Examination Form (please click)
- 3) Latest Transcript issued by home university
- 4) Certificate of enrollment of home university
- 5) Colored ID photo (295\*413, 300dpi, white background, no more than 40KB)

The admission status will be notified via the online application system and the admission materials will be sent to your home university International Office directly.

6) " non-criminal record" (please click)

